
# School Safety & Security Brief

Mr Ong Heng Kiong William VP (Admin)



# Scope

- School Safety Framework & Guide
- Safety Watch Area
- Traffic Management during Arrivals and Dismissals
- Security during School Hours
- Common "What Ifs/What Happens When..."

## School Safety Framework


• The Safety Framework for school safety is designed to guide schools to put in place good processes and practices in order to build a culture of safety, conducive for teaching and learning

- CHIJ KCP School Safety Vision: Achieve Excellence in School Safety and Security
- CHIJ KCP School Safety Mission: To Provide a Safe and Secure Learning Environment for Staff and Pupils

### Safety is an Individual Responsibility!

# School Safety Guide - Student Journal

- Provides the guide to the key safety focus areas
- Be responsible for your friends and your own safety read, understand and follow the rules!



# Safety Watch Areas

No playing and running in these areas:

- Ramps
- Corridors
- Steps of stairs and Galleria
- Canteen
- Outside General Office
- Pond / Edge of Pond





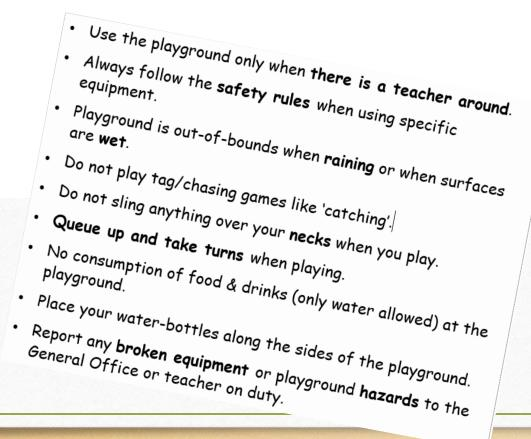




### Safety Watch Areas

### New School Playground

• Play Safe & Be Responsible!





### Safety-in-Action Safety by Safety by Safety by Safety by **OSOs & Cleaners** Our Girls Security Officers Teachers & Staff

- Access Control
- Traffic Management

- Safety Management Measures
- Assisting students during arrivals and dismissals
- Ensure a clean and safe school environment
- Traffic Management during arrivals and dismissals



- hygiene in classrooms and canteen
- Observing safety rules no running & playing along ramps and corridors

### **Safety is an Individual Responsibility!**

# School Traffic Management

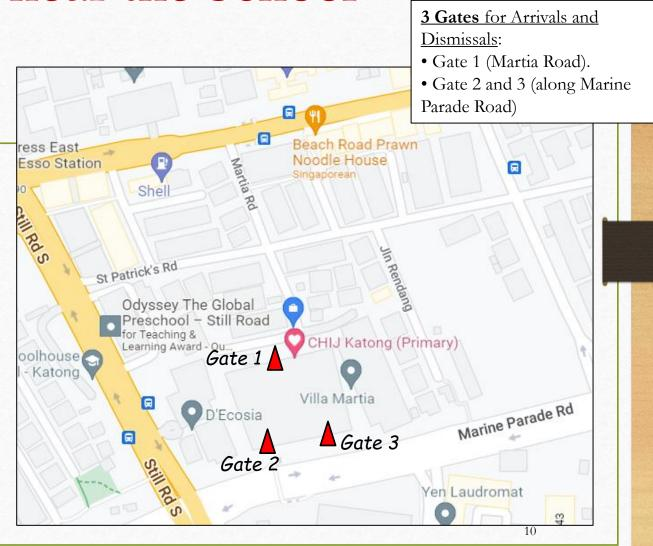


## **Key Considerations**

- School to put in place the initiatives, processes and diligence in ensuring traffic/vehicle safety during school drop-offs and dismissals.
- Requires effort from multiple stakeholders school, LTA, parents, students.
- It will be an on-going and continual effort.

### **Road Safety near the School**


- Arrivals and Dismissals by foot, bus or private vehicles
- Potential safety concerns
  - Concentration of vehicles and students
  - Blind-spots (parked/illegally parked vehicles, around bends)
  - Vehicles in-a-rush (late or impatience)



### School's Actions & Initiatives

- During the beginning-of-year and mid-year Parents-Teachers Meetings, the school brief and remind parents on the safety rules and considerations when dropping-off and picking-up the students.
- Remind parents via Principal's Letter (Termly/Quarterly).
- Briefing the students during school assemblies.
- Stagger dismissals of students in 3 groups (school bus; public transport/walk; private transport pickups)
- Directing & managing the traffic situation real-time by school security officers and staff.
- Report illegal parking via LTA-online by school staff.
- Worked with LTA to deploy Parking Wardens at strategic timings

### Traffic & Road Safety - Gate 1 (Martia Road)





### Arrival Procedures

- School buses usually arrive either before and/or around 7am
- Parents queue to drop students off
- There are 4 drop-off points to ease congestion
- Cars move to the drop-off point as directed by school staff
- Parents advised not to alight from car to escort students out or help her put on her bag



#### **Dismissal Procedures**

- Parents/Drivers advised to arrive AT or AFTER 135pm (there is less traffic, and will be able to pick students easier)
- Parents advised NOT park along the private houses or OPPOSITE SIDE as it will block the buses and cars in the private houses
- Parents queue and pick students at the waiting area 12

### Traffic & Road Safety - Gate 1 (Martia Road)

### Situation on Ground

- Illegal Parking within School Zones by public (e.g., patrons of nearby food stalls)
- Illegal Parking within School Zones by parents who arrived early for their children
- Outcome traffic congestions and school buses have tight maneuvering space to drive out

### School's Initiatives

- Work with LTA to deploy Parking Wardens during (a) first few days of each new term, and (b) 15-30min (about 1-1.15pm) before school dismissals
- Deploy cones during dismissals to prevent cars parking illegally and form bottle-necks (within the school zone timing of 12:45pm-4pm)

Parents' Cooperation: Come after 1:35pm and do not park illegally









### Traffic & Road Safety - Gate 2 & 3 (Marine Parade Road)



Advisory/Instruction from LTA for Marine Parade Road:


- Allow queuing of vehicles between lamp post 40A to 46A on one lane
- Strictly no waiting/parking along the bus bay and at the junction between Marine Parade Road and Still Road
- This includes parking abreast of another queuing vehicle.

### Arrival Procedures

- Parents advised not to
  - Queue to drop students off
  - Cut in from the middle lane to prevent collision with the cars or school buses already in the queue
  - Stop their cars, alight and walk your daughter to the gate
  - Stop your car at the bus bay at any point of time

### **Dismissal Procedures**

- Parents advised not to
  - Park and wait in the middle lane of Marine Parade Road
  - Wait in the middle lane and ask students to cross the first lane to get to the middle lane
  - Park at the bus bay and alight



### Traffic & Road Safety - Gate 2 & 3 (Marine Parade Road)

### Situation on Ground


- Parents who arrived early for their children parked illegally, at times up to the bus bay
- Parents picking up students from outer lane
- Outcome safety of students getting up the bus at the busstop and squeezing in-between cars to get into their parents' car

### School's Initiatives

- Work with LTA to deploy Parking Wardens during (a) first few days of each new term, and (b) 15-30min (about 1-1.15pm) before school dismissals
- Deploy school security/staff 10-15 mins prior to dismissals to remind cars from parking at/up to bus bay

#### Parents' Cooperation:

- Come after 1:35pm and do not park in the bus bay or blocking the bus entry/exit-path
- Pickup your child ONLY from Gate 2 (for private cars)



### **Road Safety near the School**

Tips and Suggestions to ensure traffic safety and to ease congestion:

- Bags and lunch bags should be packed and ready the night before
- Kisses and hugs should be given at home
- Your daughter should be ready to exit the car bag ready, masks on (if needed), allowance given
- Seat her to the left
- There is no need: (1) to sit at the back with her or (2) exit the car with her, hug her, then get back into the front seat

#### Remember:

- We need to work as partners for the safety of our girls Be On-time, Be Patient, Be Considerate
- Watch out for dangerous mindsets "It is okay, just this once", "There are no cars behind me"....

### **School Security**

- Parents/Guardians are not allowed on the school premises
- This is to ensure the safety & security of the girls while they learn and when they arrive or are being dismissed
- Our aim is to prevent any intruder from entering the school premises
- All visitors need to be registered at the security officer's counter
- Parents who are picking up their daughters during curriculum time should register with the security officer. Your daughter will then be brought to you
- At arrival and dismissal, parents are only allowed to wait at Gate 1 (Martia Road). They are not allowed to enter the school by any other gate
- Turnstiles are installed to ensure the safety of the girls and to prevent intruders



### Follow-up Actions

- Teachers will assess the injury and clean up the cut/graze first
- If your daughter calms down, she will head back to class
- If she is still in pain, she will be sent to the General Office/Sick Bay where she will be taken care of
- Teacher will then call parents to update

### How else can we support

- Most times, we want the girls to be brave, toughen up as falls and cuts will be common
- You may hear a different version of the story Be patient, don't react immediately. Give the Form Teacher a call/email to clarify

### <u>Scenario</u>

- My daughter was playing during recess and fell and hurt herself
- She has a cut on her knee and it is bleeding

### Processes-in-place

# • School conducts periodic Fire Drills, Lockdown Drills with the students

- Students are briefed on what-to-do prior to the drills
- Responses and processes are debriefed and reviewed
- Annual reports are submitted to MOE

### How else can we support

- Talk to the girls about fire safety and security in school
- Encourage them to listen attentively during school safety and emergency-drill briefs

### <u>Scenario</u>

• My daughter doesn't know how to respond during a fire or emergency

### <u>Scenario</u>

• I want to reach the school earlier to fetch my daughter from the main gate





Partially blocked road became single-lane (one-way traffic)



### Follow-up Actions

- Call the bus driver first
- If he is uncontactable, call the bus coordinator
- Calling the General Office may not be as effective because the bus company does not belong to the school
- Give your feedback to the bus coordinator on the experience

### How else can we support

• Feedback to the school if you assessed that safety or security of your daughter is compromised

### <u>Scenario</u>

• The school bus did not pick up your daughter in the morning

#### <u>Scenario</u>

 My daughter is not eating the food in canteen / does not want to eat the canteen food because she finds it bland / "not nice"

#### <u>Scenario</u>

• My daughter does not have money / enough money to buy her food

### What you can do

- Discuss with her on healthy/unhealthy food and encourage her to have a balanced diet
- Encourage her to eat more fruits and vegetables

#### How else can we support

• School will work with the canteen vendors to be creative in their healthy meals, and provide day-specific special menu

#### <u>What you can do</u>

- Prepare sufficient allowance for your daughter (based on the menu price shown earlier), especially if she needs to buy items from the bookstore
- Ensure that she carries her allowance with her, and have the appropriate denominations

