



Our School Leaders

Mrs. Mischa Simon Principal

Mrs. Joycelyn Tan
Vice-Principal (Academic)


Mr. William Ong Vice-Principal (Admin)





Our CHIJ Journey

- ☐ Influenced a small group of young women to first accept to live a life with Jesus
- ☐ "Instruct, educate and form" the young,
- ☐ The poor and deprived children in France.
- ☐ They had the spirit of Jesus, whom God had given to the world.









Our Founder, Blessed Nicolas Barre




- ☐ Simple rule of life for them in "Statutes and Rules" (1677).
- ☐ A way of life to live together in community.
- ☐ This was the first call to community and this is the same call we are continuing within our schools.
- ☐ Christ-centred community we see in our schools, where all work together for the promotion of truth, justice, freedom and love.



Our CHIJ Mission



A Christ-centred community
where all work together for
the promotion of truth,
justice, freedom and love,
with special reference to the
needs of the persons who
are disadvantaged in any
way.





Our CHIJ Journey



Arrival of IJ Sisters in the Far East



IJ sisters boarding a ship heading eastward

The first group of IJ Sisters arrived in

Penang in October 1852.



Set up first CHIJ School at Caldwell House, (CHIJMES) Victoria Street




☐ Form a community of young women for mission.

☐ For Blessed Nicolas Barre, the Institute of the Infant Jesus sisters had its origin in the very heart of God.

☐ God's call to commit themselves in mission, giving their services freely and out of pure love to the persons entrusted to their care

☐ Form a Christ centred community as the inspiration of their lives of commitment.







MISSION OF CHIJ SCHOOLS:

- CHIJ School is a Christ-centred school community where all work together for the promotion of truth, justice, freedom and love, with special reference to the needs of persons who are disadvantaged in any way.
- 2. An Inclusive Community that believes in the worth and dignity of each person.
- 3. Well rounded education to all students.
- Care and Concern for all.
- 5. Everyone's unique talents and potential are valued.















Our CHIJ Motto



In English: Simple in Virtue Steadfast in Duty

In French:Simple Dans Ma VertuForte Dans Mon Devoir







SIMPLE IN VIRTUE

• To be noble in character inspired by a desire to live according to God's will


STEADFAST IN DUTY

• To show strength of character in the commitment of service to others





Topped by a gold cross





Our School Crest



- The <u>red</u> shield symbolises the all-embracing message of love.
- The <u>Cross</u> is a reminder that the source of inspiration, dedication and fidelity comes from Christ.
- The <u>open gospel</u> and <u>rosary</u> express the foundation of faith lived out and the story of the gospel as seen through the eyes of the virgin Mary.
- The <u>distaff</u> and <u>spindle</u> are the symbols of womanly labour which remind us of the dignity of work.
- The <u>marguerites</u> are a symbol of purity and simplicity, characterizing our relationships at every level.



CHIJ (Katong) Primary Our Journey

Our School Theme

- 1. Being proud of who you are.
- 2. Building resilience and gratitude.
- 3. Building self discipline.
- 4. Building a strong body and mind.



- 1. God and Prayer as anchors for challenging times
- 2. Gratitude
- 3. Service
 - 1. To be of service to all especially the last, least and the lost.
- 2. To 'see' others and acknowledge the presence of everyone.
- 3. To support those in need, so that no one is ever alone.
- 4. To love and be responsible to the environment class, level, school, home, community.



Our Vision

Our Virtues
Compassion,
Self-Discipline,
Integrity,
Respect.



Our Motto
Simple in Virtue
Steadfast in Duty

From Girls to Women of Grace and Substance





From Girls to Women of Grace and Substance

Grace

- 1. Simple in virtue
- 2. Noble in character and in accordance to God's will
- 3. Respectful of self and community
- 4. Confident
- 5. Eloquent
- 6. Poised and well mannered

Substance

- 1. Steadfast in duty
- 2. Self disciplined in the pursuit of knowledge
- 3. Intelligent
- Intrinsically motivated to grow self and others
- 5. Compassionate and Empathetic
- 6. Principled in morals and values
- 7. Committed to serve



Authentic Learning
Experiences to
bring about the Joy
Of Learning

ICT to develop self – directed and collaborative skills; as well as to engage and motivate.



An Empowering Curriculum to develop resilient and future – ready learners.











Community Student Leaders who actively contribute.

CHIJ (KCP) Girls who have a sense of pride for school and nation.

A CHRIST – centered community that embraces all.



Additional Information and Support for you



A GREAT START TO PRIMARY SCHOOL



OVERVIEW

1 What Is It Like in Primary School?




2 Transition to Primary 1

Partnership

3 School-Home

DEVELOPMENTS IN PRIMARY EDUCATION





Schools may access the video via:

https://youtu.be/9paLbNR2zWg

WHAT IS IT LIKE IN PRIMARY SCHOOL?

- Laying a strong foundation
- Nurturing well-rounded individuals and passionate lifelong learners
- Providing learning opportunities that recognise their strengths and develop their full potential
- Preparing our children for the future
- Providing a safe learning environment to support our children's well-being

WHAT EXPERIENCES WILL MY CHILD GO THROUGH IN PRIMARY 1?

Holistic Development


- Focuses on building greater confidence and nurturing a stronger intrinsic motivation to learn so as to develop your child's potential.
- Use of a range of assessment types to gather information to support students' learning.
- No examinations and weighted assessments at Primary 1 and Primary 2 to ease your child into formal schooling and to encourage the joy of learning.

TRANSITION TO PRIMARY 1

- Transition is the process in which a child moves into a new environment
- For example, when a child moves from preschool to primary school, a child has to adapt to an unfamiliar setting
- A smooth transition occurs when your child:
 - ofeels safe and comfortable in their new environment
 - ois able to manage the daily challenges of school life
 - ocan reach out to teacher and/or peers for support when needed

TRANSITION TO PRIMARY 1

When your child enters primary school, their experience will include:



HOW CAN I PREPARE MY CHILD FOR PRIMARY 1?

In primary school, your child will be equipped with skills to:

- adjust to a larger learning environment
- interact with more peers and teachers
- adapt to longer school hours
- become more independent and responsible





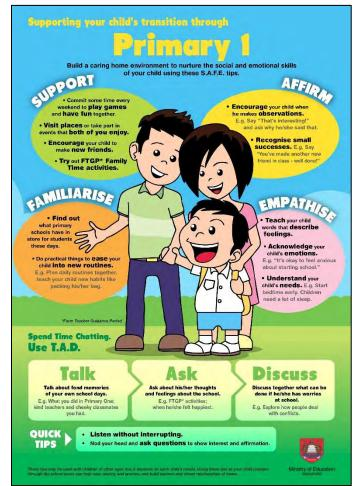
Schools may access the video via:

https://go.gov.sg/transition-to-primary1

HOW CAN I SUPPORT MY CHILD THROUGH THE TRANSITION?

- **Support** your child and encourage them to overcome challenges with you
- Affirm your child by recognising small successes and praising their efforts
- Familiarise your child by easing them into new routines and sharing with them your experiences in primary school
- **Empathise with** and acknowledge your child's feelings





NEW

WHAT DOES MY CHILD NEED AT PRIMARY 1?

Every child develops at a different pace. We will continue nurturing the knowledge, skills and dispositions that your child has developed at preschool:

Values, Social- Emotional Competencies, Citizenship Dispositions	 Understand and Care for Oneself Show Care and Respect for Others Make Responsible Decisions and Act on Them
Art	 Enjoy Participating in Art Express Ideas and Feelings through Art Demonstrate Awareness of Art from Different Cultural Groups
English Language	 Listen and Speak for Enjoyment and Information Read with Enjoyment and Understanding Communicate Ideas and Information through Writing or Using Symbols or Letter-Like Shapes
Mathematics	 Basic Understanding of Numbers Up To 10 Recognise Simple Patterns Compare Quantities Between Two Groups of Objects
Mother Tongue Languages	 Enjoy and Show an Interest in Learning Mother Tongue Language. Enjoy and Show an Interest in Listening and Speaking in Mother Tongue Language. Demonstrate Awareness of Local Ethnic Culture
Music	 Enjoy Participating in Music and Movement Activities Express Ideas and Feelings through Music and Movement Activities Demonstrate Awareness of Music and Movement from Different Cultural Groups
Physical Education	 Enjoy Physical Activities Display Coordination in Motor Tasks Demonstrate Awareness of Healthy Habits and Safety






WHAT DOES MY CHILD NEED AT PRIMARY 1?

- Learning at Primary 1 should be exciting and fun for your child.
- Some skills that parents can support children in developing are:
 - Relating to others
 - Developing good habits
 - Nurturing positive learning attitudes
 - Encouraging children to learn from their mistakes







Refer to Tip 6 of Parent-Child Activity Book for an activity to encourage children to learn from their mistakes.

RELATING TO OTHERS

Build your child's interpersonal skills by:

- modelling the use of friendly and polite phrases
 - o "Hello! My name is...What is your name?"
 - o "May I please..."
- providing opportunities for your child to share and take turns during playtime with other children



DEVELOPING GOOD HABITS

Routines help your child build confidence and learn to manage themselves.

Guide your child to do the following independently:

- Practise pre-bedtime routines to have at least 9 hours of sleep
- Dress themselves
- Buy food at the canteen
- Make healthy food choices
- Pack their bag
- Wash their hands
- Take their temperature using a thermometer



NURTURING POSITIVE LEARNING ATTITUDES

Developing the right learning attitude will help your child learn better.


You can encourage your child to:

- ask questions about their experiences and the world around them
- express their thoughts and feelings and discuss what can be done if they have worries
- practise life skills independently like buying food and drinks on their own, and asking for permission



SCHOOL-HOME PARTNERSHIP

Our children do best when schools and parents work hand in hand to support them.





SCHOOL-HOME PARTNERSHIP

2 Developing your child



3 Building partnership with the school

KNOWING YOUR CHILD

Understand your child's strengths and interests.

- Work with your child's teachers to understand their strengths, interests and development in academic and non-academic areas
- Ask your child about their thoughts and feelings regarding school



DEVELOPING YOUR CHILD

Partner the school in the socialemotional learning and holistic development of your child.

- Allow your child to develop independence
- Encourage your child to participate in school activities
- Talk to your child regularly about values and nurture their interest in learning
- Affirm your child by recognising their efforts
- Teach your child effective ways to manage their challenges and stressors





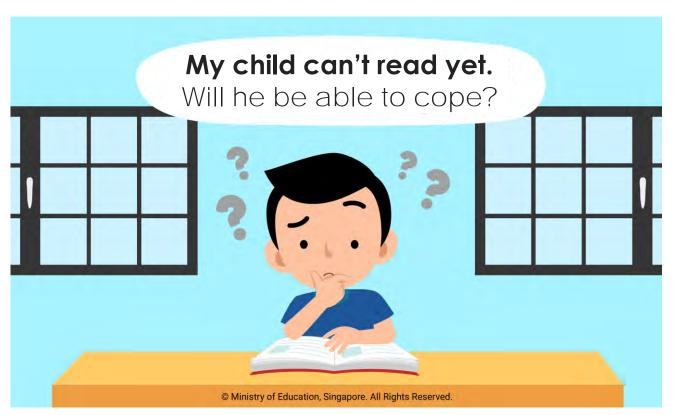
Check out this video on MOE YouTube for tips on how parents can support the social-emotional learning of their children.

BUILDING PARTNERSHIP WITH THE SCHOOL

Maintain regular communication through official school channels.

- Have regular conversations with teachers in both academic and non-academic areas - this will help you better guide your child's development
- Ask the teachers for the best way and time to contact them



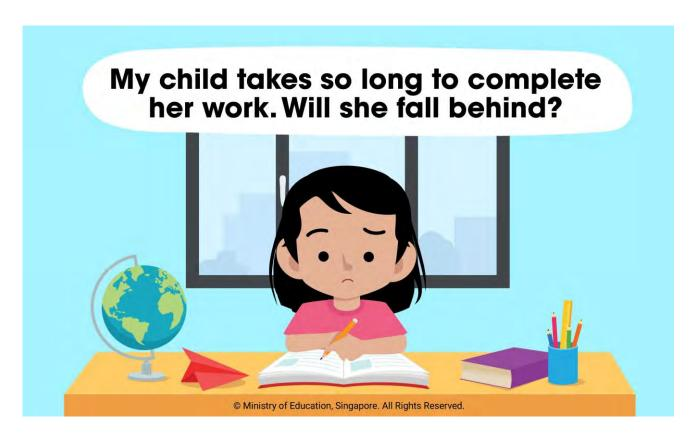


Reading is a habit that we can build.

Interest your child in reading

- It is never too late to start getting your child interested in books
- Take your child to the library, expose them to various picture books and read together for a start
- Students will be introduced to various genres of books, and be taught how to blend letter sounds through games or craft work

You can encourage your child for any effort in learning to read. Most importantly, reading should be a fun learning process.



Children pick up time management at a different pace and can improve with help.

Support your child in time management

- Parents can model this with your child at home with small tasks and everyday activities
- If you find your child struggling with completing their tasks or homework within a given time, it could also mean that they are not sure how to go about completing them
- If you notice any learning issues, do reach out to the school early

Be specific about how much time they should spend on the work, and what time they should complete the work.



Asking for help may not seem obvious to a child.

Teach your child how to ask for help

- Here are some steps you may teach your child:
 - Step 1: Look for someone who can help
 - **Step 2:** Check if that person has the time to help; if not, look for another suitable person
 - Step 3: Share what the problem is and how they feel
 - **Step 4:** Listen carefully to the advice given
 - Step 5: Thank the person for the help

Practise with your child how to ask for help. Remember to affirm them for their efforts.



Students may enjoy recess so much that they forget to eat. Some students may not be eating because they are shy about ordering food.

Encourage your child to eat during recess

- Let your child practise ordering food and making payment when out with the family
- If they need more time to build their confidence or observe how it is done by other students, you may pack a lunch box in the meantime, so they will always have something to eat
- If you worry that your child is not eating at all, discuss with your child's teacher

Remind your child that eating during recess is important as it helps them with the physical energy to continue focusing and learning in class.

Home – School Partnerships



A strong partnership to develop Women of Grace and Substance

1. Let them fail and Learn

Prepare them for the test of life, not a life of tests.



2. Let them fall

It is part and parcel of growing up.



3. Let them Forget

If they forget, they forget.



4. Let them be children

A child who can be herself is a happy child.



Our Parents A supportive and mutually – beneficial relationship

The home and the school represent two of the most critical support systems for our girls.

Having a strong partnership between home and school is associated with many positive student outcomes (academic, behavioral, and emotional well-being).

Likewise, our teachers can do their best work when there is trust in them and the school.



PARENTS GATEWAY RESOURCES



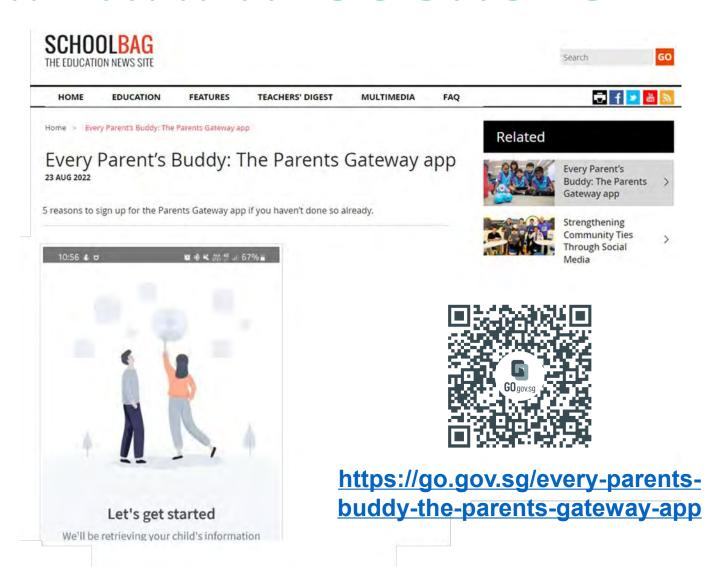
Schools may access the video via:

https://youtu.be/PCM5o8jAncc



Schools may access the video via:

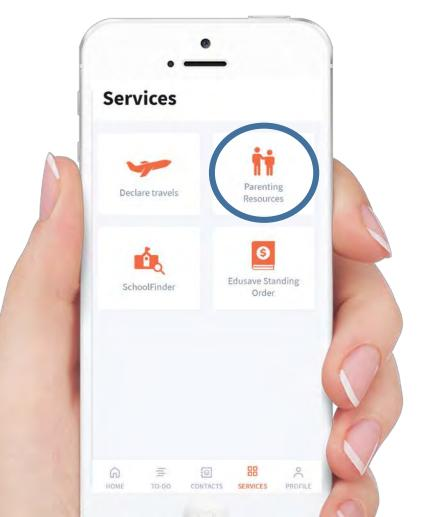
https://youtu.be/tW9jwyuovOo



ONLY ON PARENTS GATEWAY! A ONE-STOP PORTAL OF RESOURCES

Parenting Resources repository

A repository for parents to browse resources on topics such as preparing for Primary 1, forging parent-child relationships and education pathways.







Find out more about Parents Gateway here.

WHAT'S AVAILABLE ON THE REPOSITORY?





you can help your child learn social skills.



Mon, 23 August 2021

Are you over-preparing your child for P1?

Learn how overpreparing your child may hinder

Wed, 15 December 2021

[NLB] LearnX Rea

Create fun experiences



[NLB] LearnX Reading - Primary

Create fun experiences for your child to discover the joy of reading.

Find out what your child really needs for Primary 1.

Help develop your child's social and emotional skills by referring to this infographic

Are you over-preparing your child for primary school?

learning.

How to cultivate the love for reading?
Check out resources from the National Library Board.







Each Parent Kit issue contains bite-sized actionable tips with supporting resources for parents to help them support their child in their education journey.





Schoolbag.edu.sg

www.schoolbag.edu.sg

Through articles and multimedia content, Schoolbag provide parents and general public with information and insights related to education, tips for parent involvement and features on school programmes.









www.instagram.com/parentingwith.moesg





www.facebook.com/moesingapore







www.youtube.com/moespore



Promotion KEEPING CHILDREN HEALTHY – A GUIDE FOR PARENTS











Edition 2



Edition 3

FAMILY VALUES CARD GAME Developed by Families for Life, in partnership with the Ministry of Education

- Designed for parent-child bonding and provide opportunities to discuss about family values as a family
- Families can learn how to play the game by scanning the QR code on the game box
- Parents are encouraged to make use of the conversation starters included in the rulebook to engage children in understanding and demonstrating the family values of love, care and concern, commitment and respect





PARENT-CHILD ACTIVITY BOOK IS AVAILABLE ONLINE!

PARENT-CHILD ACTIVITY BOOK (DIGITAL)

10 TIPS FOR
PARENTS to help you
navigate your child's first year
in primary school.



Chat with your child
Boost their confidence
Practise various scenarios
Create something interesting
Thank others for their help
Pledge to do things together







PARENT-CHILD ACTIVITY BOOK IS AVAILABLE ONLINE!

How To Use This Book?

Primary school is an exciting time for all - not just for the kids, but for parents, too!

In this book, you'll find 10 tips for parents—to help you and your child adjust smoothly to primary—school life. Each tip includes activities which you can do together.

As this is an e-version, you may want to download this and print it, and let your child write or draw on paper. If you prefer an environmental-friendly way, screenshot the pages, or download it and use a mobile application for your child to doodle on it.

With your child, pick the activities that you'd like to do. You don't have to do them all!





Use an application and allow your child to doodle on it!

© COMMUNICATIONS AND ENGAGEMENT GROUP MOS



PARENT-CHILD ACTIVITY BOOK IS AVAILABLE ONLINE!

